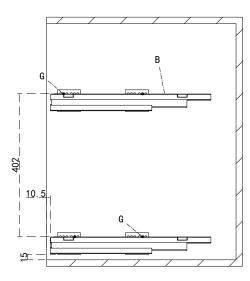


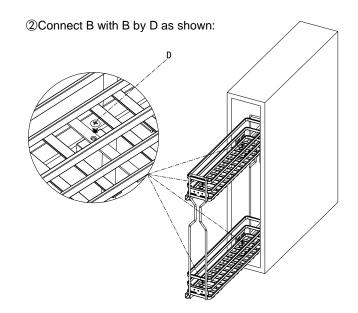
Manual of Side pull out basket

CODE	description	Potos	QTY(pcs)	CODE	description	Potos	QTY (pcs)	CODE	description	Potos	QTY (pcs)	CODE	description	Potos	QTY (pcs)
A		basket	1	В		concealed slide	1	С	1000	Connector	2	D	*	M4x8 screw	4
Е	7	M5x10 screw	4	F	F	M5X16 screw	2	G		M4 screw	16	Н		sperator	4
ı		mat	2	J		Ball bearing slide	1	к	*	M4x12 screw	4	L		connector	4

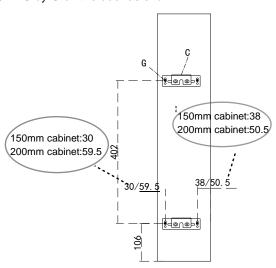
1.Installation of Concealed soft close slide

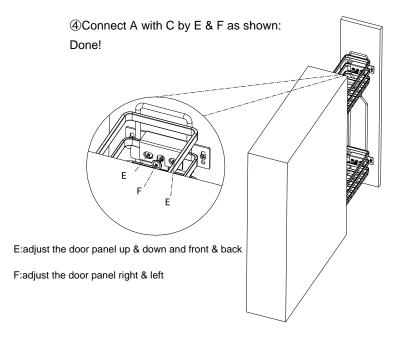
①Fix B by G on the cabinet as shown:





③Fix C by G on the door as shown:





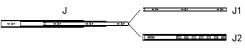


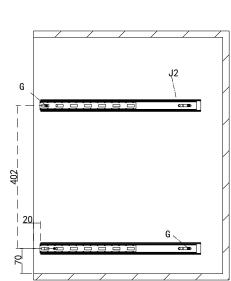
2. Installation of Ball bearing normal slide

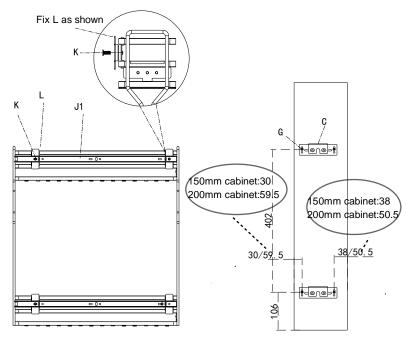
①Disassemble Slide J to two parts J1 & J2 and fix J2 on the cabinet's side panel as shown:

②Tighten L and J1 on the Basket A by K asshown:

③Fix C on the door by G as shown:







Assemble J1 into J2 and pull & open the basket for times to insure the slide in the right position.

